

Vector Vest, Inc.

Presented By

Jerry D'Ambrosio, Manager of Educational Content and

Stan Heller, Consultant, VectorVest Canada

How to Master Moving Averages

Questions? Comments.



New Course Launch Sept 1st, 2021

What We Will Cover

Key Concept

Moving Averages remove the noise and define the Trend to help us predict if the stock will continue to move Up or Down.

What we will cover in today's webinar:

- 1. Five Key Ways to use Moving Averages
- 2. The EMA Squeeze Swing Trading Strategy
 - A complete trading system to pinpoint high probability Buy and Sell signals.

Mastering Moving Averages Special Event

What We Will Cover

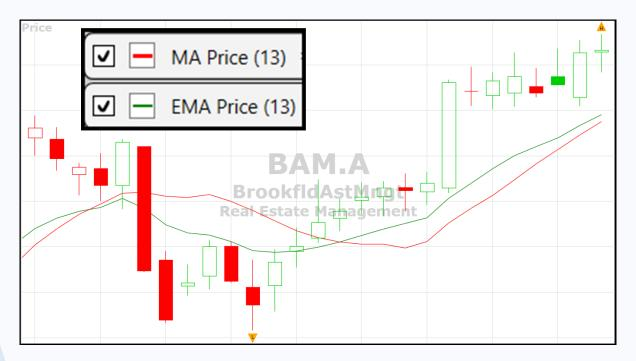
Why are Moving Averages So Important?

- They provide a simple means of smoothing price action, making the trend and momentum more discernable.
- Not only are Moving Averages a powerful technical tool on their own, but they also form the basis for other technical indicators such as Bollinger Bands, Stochastics, and MACD.

MA or EMA?

Key Concepts

Traders with a short-term perspective, like Swing Traders, tend prefer Exponential Moving Averages. EMAs move closer to price, so there is less lag.



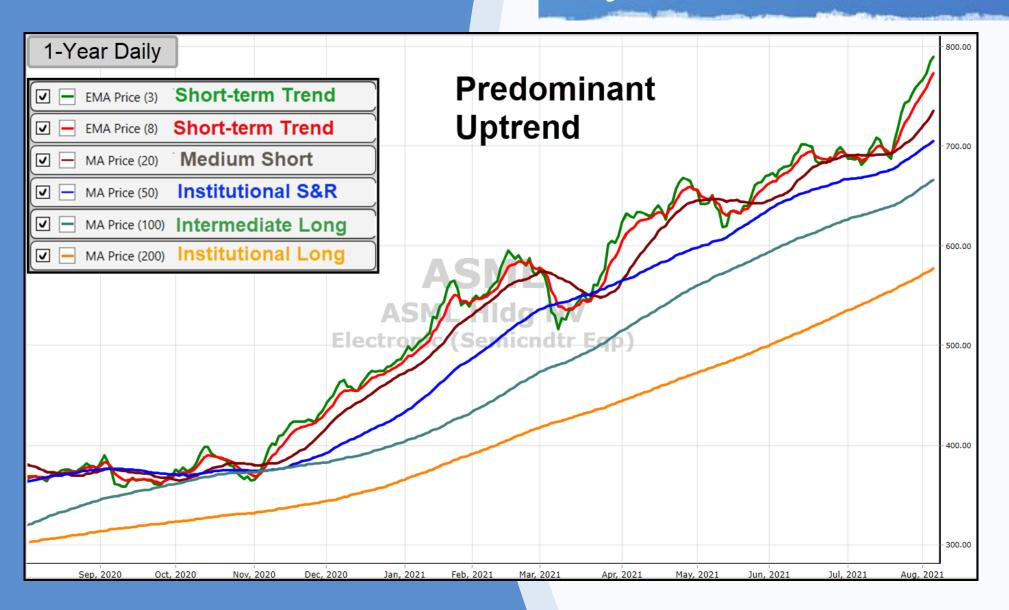
Understanding Moving Averages

Key Concepts

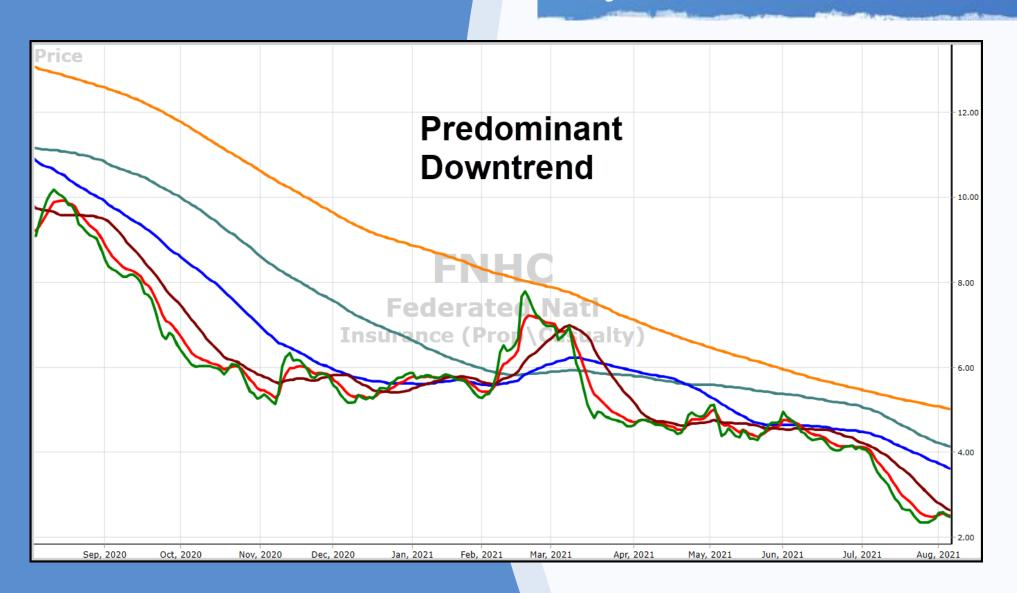
Five Key Ways to use Moving Averages:

- Define and Invest with the Trend Up or Down.
 Determine how strong is the trend.
- 2. Identify Buy and Sell signals Know when is the safest time to buy and when to consider selling.
- 3. Determine Broad Market Conditions Is there more Buying pressure or Selling pressure? Is the market healthy and in an uptrend or is it in a downtrend? How strong is the trend?
- **4. Is Stock Near Support or Resistance?** See if your stock is finding Support in an uptrend or meeting Resistance.
- **5. Is Price Extended?** Determine if Price is overextended and far away from its mean average.

Define and Invest With the Trend



Define and Invest With the Trend



The EMA Squeeze

5-8-13 EMA Squeeze Swing Trading Strategy

After a pullback or quiet period where the three Moving averages have "squeezed" together, they start to pull apart and "fan out", trending up.

Using the slope of three Moving Averages after a Squeeze, we can predict if a significant trend change is underway and whether it is likely to continue.

A strong upward move increases the probability of a successful trade.

The EMA Squeeze Swing Trading Strategy

The EMA Squeeze Strategy

Buy Rules

- 1. 5-EMA > 8-EMA, and 8-EMA > 13-EMA.
- 2. Price is above the 50-SMA.
- 3. RT is trending higher over a minimum 3-day period.
- 4. Market is in an uptrend ie. DEW.

Sell Rule – Line in the Sand

1. 5-EMA closes below both the 8-EMA and 13-EMA.

When To Buy

Buy Rules

- 1. DEW Up Market Timing
- 2. Price is above the 50-MA.
- 3. 5-EMA > 8-EMA and, 8-EMA > 13-EMA.
- 4. RT is trending higher.



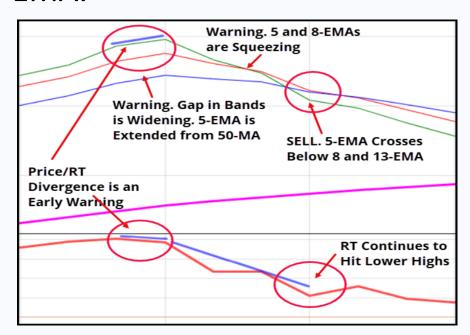


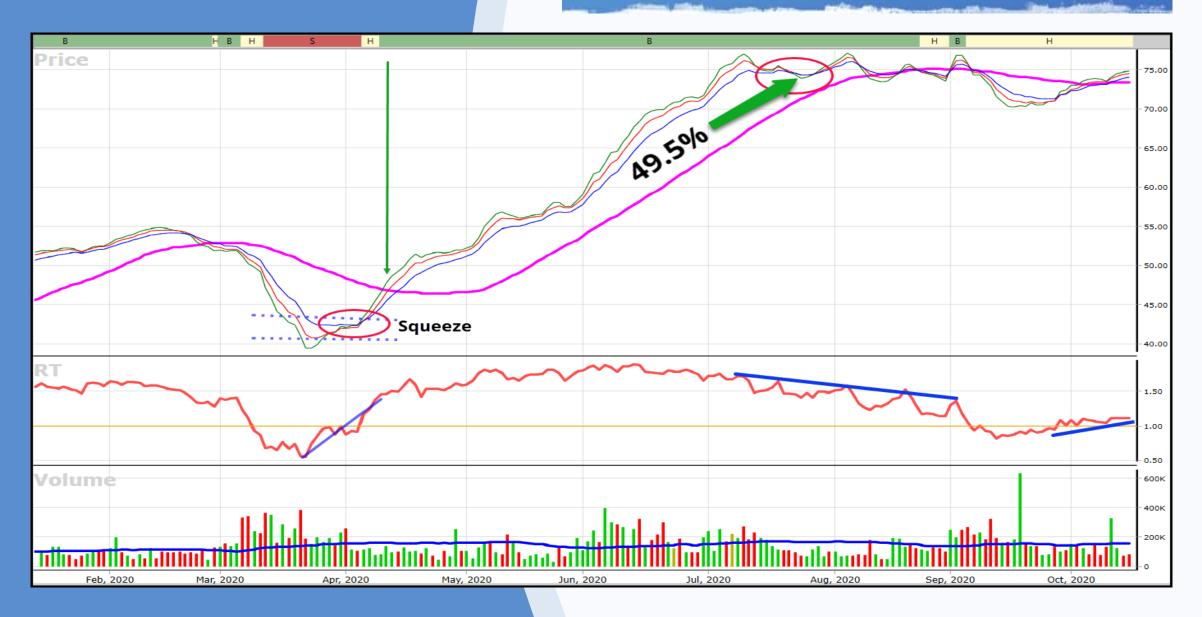
Sell Rules

Sell Rules

Prudent

5-EMA closes below both the 8-EMA and 13-EMA.







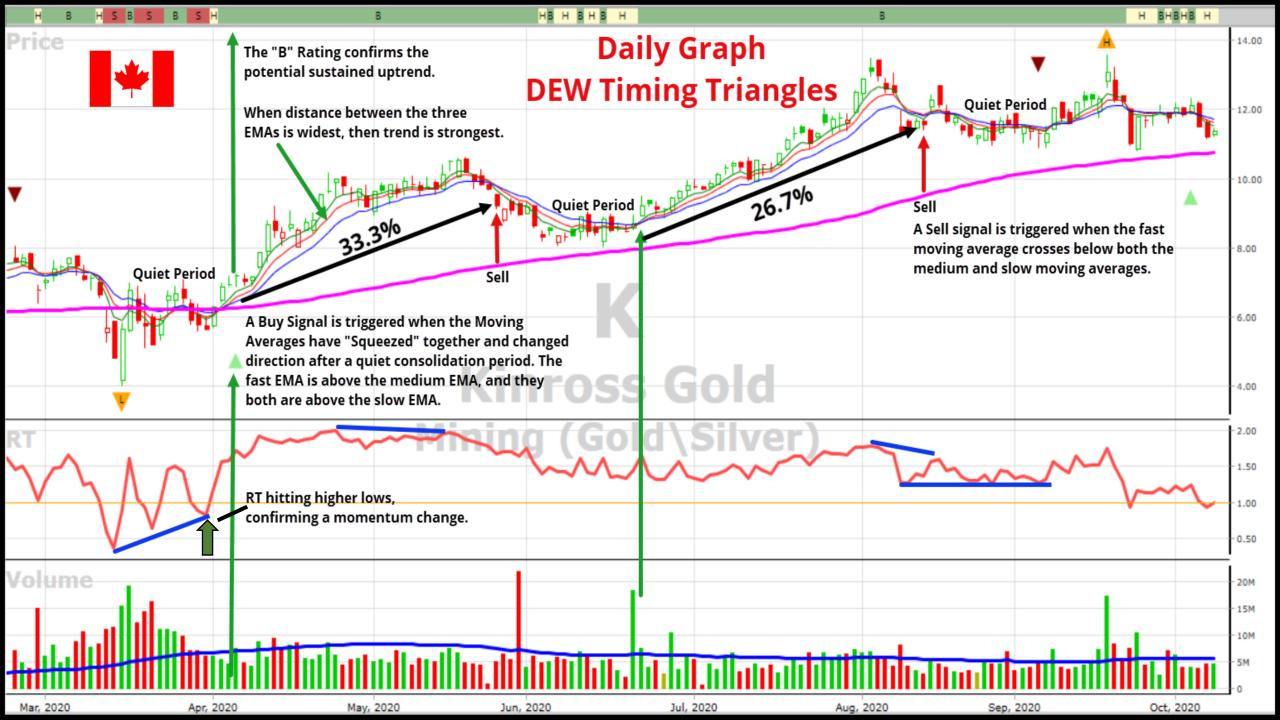




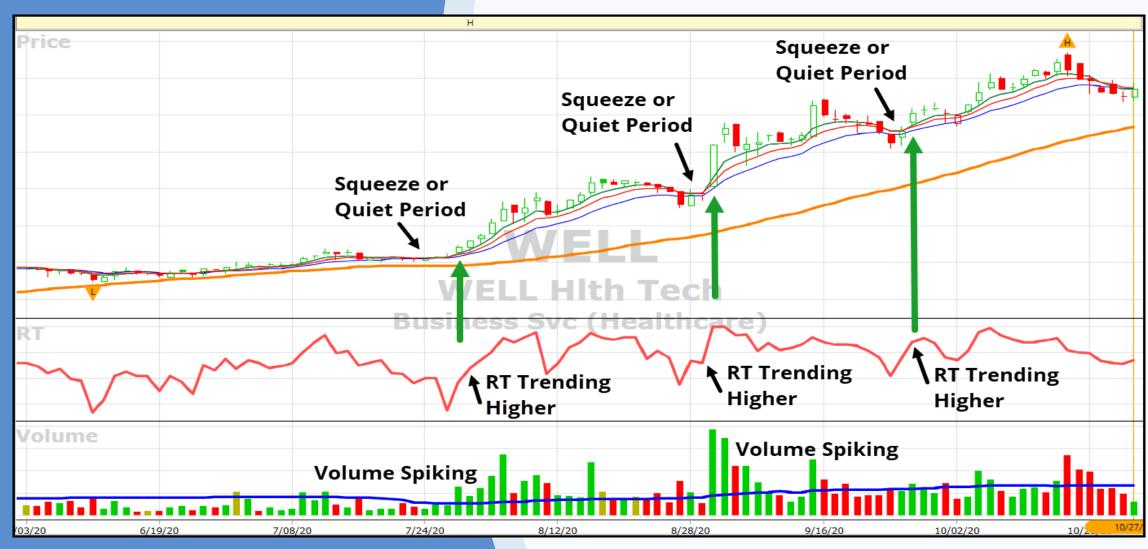












The Setup

The hardest and most time-consuming part of swing trading is to find the right stocks with the correct setup early in the trend change.

Three Ways VectorVest makes it easier:

- Stock Viewer Allows you to rank, sort and analyze the best candidates quickly and easily.
- 2. WatchList Viewer Prebuilt premium Watchlists for top stocks in top groups.
- UniSearch A powerful search engine to pinpoint potential candidates with the right setup.

Let's focus on UniSearch.

The Setup

EMA Squeeze 5-8-13-50					
	Run Search	🔰 CI * GRT DESC, Symbol ASC Top 100 🔻 Return: Stocks 🕶 🖅 QuickTest All 🔻 🔊 Graph All 🔻 QuickFolio All			
		3/26/21 3:59 PM	TRADENOV	Y	
Parameters					
	Date/Time	Parameter	Operator	Value	
	Time of Search	Stock Price - (Split A	EMA	EMA(5) has crossed above EMA(8) in the past 5 days (both averages moving up)	
	Time of Search	Stock Price - (Split A	EMA	EMA(8) has crossed above EMA(13) in the past 5 days (both averages moving up)	
	Time of Search	Stock Sector	<>	ETFs, Market	
	Time of Search	Stock RT - (Relative T	>	3 days ago Stock RT	
	Time of Search	Stock Price - (Actual)	>	1	
	Time of Search	Stock AvgVol - (50 d	>	50000	
	Time of Search	Stock Price - (Split A	MA	MA(1) is currently above MA(50) and has been for the past 1 days	
> *					

^{*}Requires RealTime Subscription *or* ProTrader Premium Add-In

Case Studies

Key Concepts

Let's Use History To Give You Confidence.

Using Graphs, you can visually see the best setups for entering a trade, and when the you need to prepare to exit.

Canada

US

Buy and Sell Rules Recap

Buy Rules

- 1. DEW Up Market Timing
- 2. Price is above the 50-MA.
- 3. 5-EMA > 8-EMA and 8-EMA > 13-EMA.
- 4. RT is trending higher.

Sell Rules

5-EMA closes below both the 8-EMA and 13-EMA.

What We Covered

Key Concepts

- Five Key Ways to use Moving Averages
- 2. The EMA Squeeze Swing Trading Strategy
 - A complete system to pinpoint high probability Buy and Sell signals.

*New Launch – Immediate Access to All Ten Training Modules

Regular Price:

\$595.00 USD

Webinar Bonus

For Today's Webinar Attendees

Just \$295.00 USD

www.vectorvest.com/ma

Call 1-888-658-7638

Do You Want to Learn More?

- * You get immediate access to all Trading Modules at Time of Purchase
- > The VectorVest System Principles, Tools, Market Timing
- Understanding Moving Averages
- > Trading With a Single Moving Average
- > Trading Golden Crosses
- Moving Averages As Support/Resistance
- ➤ The Complete EMA Squeeze Swing Trading Strategy
- Multiple Moving Average Trading System
- > Dr. Barbara Star's Surfing the Reversal Waves
- Midas Touch System Swing and Long-Term
- ➤ BONUS TRADING SYSTEM Trading High/Low Moving Average Bands
- > SIX LIVE MASTERY CLASS SESSIONS

*New Launch – Immediate Access to All Ten Training Modules

Regular Price:

\$595.00 USD

Webinar Bonus
For Today's Webinar Attendees

Just \$295.00 USD

www.vectorvest.com/ma

Call 1-888-658-7638

New Course Bonus Offers

BONUS OFFERS - Here is what you get:

- ➤ Mastery Sessions 6 Live Mastery Sessions every Wednesday beginning September 1st
- Current Subscribers Access for 60 days to US Premium Realtime if you do not already have it.
- ➤ Non-Subscribers Free access for 60 days to the VectorVest Software, including US Realtime.
- Access includes ProTrader for technical searches and the Autotimer Genius for Backtesting and Portfolio Management.

*New Launch – Immediate Access to All Ten Training Modules

Regular Price:

\$595.00 USD

Webinar Bonus

For Today's Webinar Attendees

Just \$295.00 USD

www.vectorvest.com/ma

Call 1-888-658-7638

Do You Want to Learn More?

The Bonuses:

- ➤ PROTRADER Technical Searches You get full access for 60 days beginning April 3.
 - Includes pre-built and customizable searches for Moving Average Crossovers, MACD, Bollinger Bands, Stochastics, Support & Resistance Breakouts, Channels and much more.
- ➤ AUTOTIMER Adds Market Timing to fully automate Backtester and Portfolio Manager.
 You get full access for 60 days beginning April 3.

What You Will Learn

10 Full Lessons

The VectorVest System

Key principles of the investing with VectorVest. Includes how to add moving averages to graphs and searches

Understanding Moving Averages

Types of Moving Averages and the purpose of key MA periods.

Trading With A Single Moving Average

If you could trade with just one Moving Average, this is the one.

Trading With Golden Crossovers

Golden Cross and Death Cross explained. Rules-based Approaches to trading Golden Crosses.

Moving Averages as Support & Resistance

Trend Trading and Capitalizing on Mean Reversion, MA's and Candlesticks, MA's as a Trailing Stop, and Weed Your Portfolio for Risk Management.

The EMA Squeeze Swing Trading Strategy

Trading the EMA Squeeze long and short with rules for Risk Management

Multiple Moving Average Trading System

Ideal setups for long and short-term trades, how to read RT to avoid false signals, and the Guppy (GMMA).

Dr. Barbara Star's Surfing The Reversal Waves

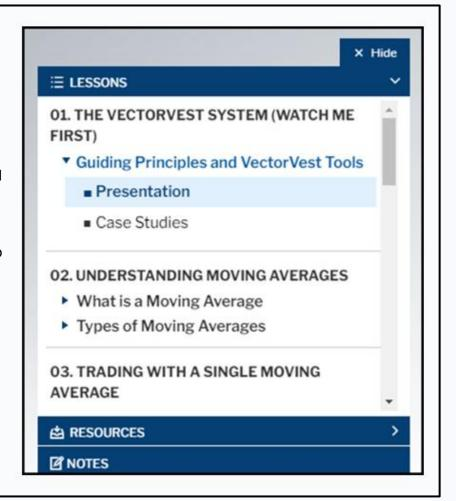
Explained by Dr. Barbara Star herself, a trading system to identify topping and bottoming price waves.

The Midas Touch System – Swing and Long Term

The original momentum Midas Touch and new strategy for long term investors.

BONUS Trading System: High/Low Moving Average Bands.

*Case Studies and Homework included with every lesson.



Find Your Resources

Live Mastery Class Schedule

* Starting at 2:00 pm Eastern Time

Mastery 1 – SEP 01

Mastery 2 – SEP 08

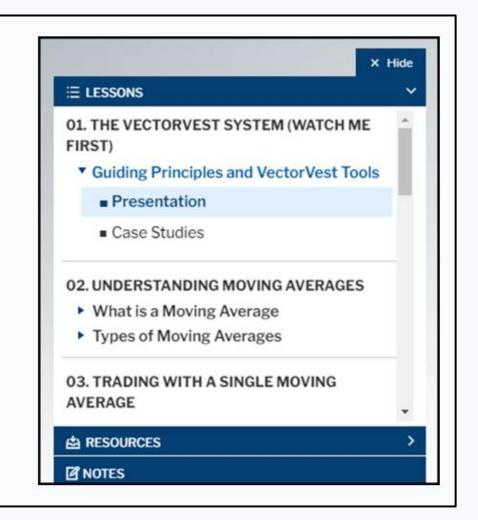
Mastery 3 – SEP 15

Mastery 4 – SEP 22

Mastery 5 – SEP 29

Mastery 6 – OCT 06

Bonus Module – OCT 13



*New Launch – Immediate Access to All Ten Pre-Recorded Training Modules

Regular Price:

\$595.00 USD

Webinar Bonus
For Today's Webinar Attendees

Just \$295.00 USD

www.vectorvest.com/ma

Call 1-888-658-7638

Mastering Moving Averages

Thank You

Rob O.

Thank you once again for a great presentation on the multiple moving averages. Your Mastering Moving Averages course, as always, is well documented and has a wealth of information. I really like the 20 MA channel search.

I think the MMA course should be a fundamental course for new and experienced VectorVest users. It has been very educational, and I look forward to using the setup/searches of the program to advance my investing success. Thanks again - Great Job!!

*New Launch – Immediate Access to All Ten Pre-Recorded Training Modules

Regular Price:

\$595.00 USD

Webinar Bonus
For Today's Webinar Attendees

Just \$295.00 USD

www.vectorvest.com/ma

Call 1-888-658-7638

Mastering Moving Averages

Thank You

Warren G.

After taking the MMA course, I am now able to better determine entry and exit points.

My win/loss ratio following my old "plan" resulted in 51% wins with very little monetary gains. If I would have followed the 20MA strategy I would have had 75% winners and produced my largest portfolio gain! Using the EMA Squeeze I would have netted me 84% winners with the second largest portfolio gain! The Golden Crossover would have resulted in 64% winning trades and the smallest of the three for portfolio gains. I would gladly have taken half of the portfolio gains in any of the three strategies!

*New Launch – Immediate Access to All Ten Pre-Recorded Training Modules

Regular Price:

\$595.00 USD

Webinar Bonus
For Today's Webinar Attendees

Just \$295.00 USD

www.vectorvest.com/ma

Call 1-888-658-7638

Thank You for Attending

Questions? Need help? Contact Us.

1-888-658-7638

International

Australia: 1800 303 782 10pm - 2pm AEST Mon – Sat

Belgium: 0800 261 88 Germany: 0800 184 4965 Netherlands: 0800 184 4965

1pm - 5am Mon - Fri; 3pm - 11pm CET Sat

International

Hong Kong: 800 962 139

7pm - 11am HKT Mon - Sat

Singapore: 800-130-1519 7pm - 11am SGT Mon - Sat

United Kingdom: 0800 014 8974

12pm - 4am Mon - Fri; 2pm - 10pm GMT Sat

stan.heller@vectorvest.ca
jerryd@vectorvest.com